## **SHELLSTONE**


**PORCELAIN TILE** 





## Shellstone Collection

- 6 Shellearth
- 10 Shellgrey
- 12 Shellblue
- 14 Shellgreen
- 20 Shellamber
- 22 Shellbone



# SHELLSTONE NATURAL EFFECT

Stone looks suitable for any style of design. Ideally suited for commercial and residential settings such as hotel lobbies, restaurants, shopping malls, airports, schools, and residential floors and walls.





## **SHELLEARTH**



THICKNESS 8 mm

FINISH Honed

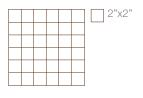
Not rectified

COLOR / SHADE VARIATIONS V2

\* DCOF AcuTest $^{sm}$  Wet  $\geq 0.52$  (Honed)



12"x24" **TCG1224017** 



MOSAIC 12"x12" **TCG12MO017** 



☐ 1"x2" random mix

MOSAIC MIX B,E,A,G 12"x12"

TCG501M12M0



Recycled Content (Pre and Post Consumer)



BULLNOSE 3"x12"
TCG312BT17



COVE BASE 6"x12" **TCG612C017** 



<sup>\*</sup> This test is valid only for honed or matte finish





## **SHELLGREY**



THICKNESS 8 mm

**FINISH** Honed

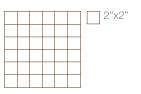
Not rectified

COLOR / SHADE VARIATIONS

\* DCOF AcuTestsm Wet  $\geq 0.52$ (Honed)



12"x24" TCG1224016



TCG12MO016



□ 1"x2" random mix

MOSAIC 12"x12"



BULLNOSE 3"x12" TCG312BT16







COVE BASE 6"x12" TCG612C016



(Pre and Post Consumer)



<sup>\*</sup> This test is valid only for honed or matte finish



## **SHELLBLUE**



THICKNESS 8 mm

FINISH Honed

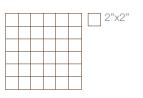
Not rectified

COLOR / SHADE VARIATIONS V2

\* DCOF AcuTest $^{sm}$  Wet  $\geq 0.52$  (Honed)



12"x24" **TCG1224013** 



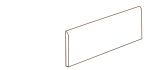
MOSAIC 12"x12" **TCG12MO013** 



☐ 1"x2" random mix

MOSAIC MIX B,E,A,G 12"x12"

TCG501M12M0



BULLNOSE 3"x12"
TCG312BT13



COVE BASE 6"x12" **TCG612C013** 



(Pre and Post Consumer)



<sup>\*</sup> This test is valid only for honed or matte finish



## **SHELLGREEN**



THICKNESS 8 mm

FINISH Honed

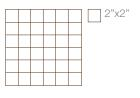
Not rectified

COLOR / SHADE VARIATIONS V2

\* DCOF AcuTest $^{sm}$  Wet  $\geq 0.52$  (Honed)



12"x24" **TCG1224015** 



MOSAIC 12"x12" **TCG12MO015** 



☐ 1"x2" random mix

MOSAIC MIX B,E,A,G 12"x12"

TCG501M12M0



BULLNOSE 3"x12"
TCG312BT15




COVE BASE 6"x12" **TCG612C015** 



(Pre and Post Consumer)



<sup>\*</sup> This test is valid only for honed or matte finish











## **SHELLAMBER**



THICKNESS 8 mm

**FINISH** Honed

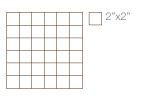
Not rectified

COLOR / SHADE VARIATIONS

\* DCOF AcuTestsm Wet  $\geq 0.52$ (Honed)



12"x24" TCG1224012



MOSAIC 12"x12" TCG12MO012



□ 1"x2" random mix

MOSAIC MIX B,E,A,G

TCG501M12M0



BULLNOSE 3"x12" TCG312BT12



COVE BASE 6"x12" TCG612C012



(Pre and Post Consumer)



<sup>\*</sup> This test is valid only for honed or matte finish



## **SHELLBONE**



THICKNESS 8 mm

FINISH Honed

Not rectified

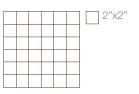
COLOR / SHADE VARIATIONS V2

\* DCOF AcuTest<sup>sm</sup> Wet ≥ 0.52 (Honed)



12"x24"

#### TCG1224014



MOSAIC 12"x12"
TCG12MO014



☐ 1"x2" random mix

MOSAIC MIX B,E,A,G 12"x12"

TCG501M12M0



BULLNOSE 3"x12"
TCG312BT14



COVE BASE 6"x12"
TCG612C014



(Pre and Post Consumer)



<sup>\*</sup> This test is valid only for honed or matte finish



SIZE			<b>BOX</b> Pieces	BOX (sq.ft)	<b>PALLET</b> Box	<b>PALLET</b> (sq.ft)	THICKNESS (mm)	WEIGHT (lb/sq.ft.) (* lb/piece)
Shellstone / Shellbone - Shellblue - Shellblue - Shellgreen - Shellgrey - Shellearth								
	(Not rectified)	12"x24"	8	15.751	32	504.03	8	3.56
	Mosaic 2"x2"	12"x12"	5	4.896	-	-	8	*3.56
	Mosaic Mix B,E,A,G 1"x2"	12"x12"	5	4.896	-	-	8	*3.56
	Bullnose	3"x12"	15	3.634	-	-	8	* 0.90
	Cove Base	6"x12"	8	3.876	-	-	7.5	* 1.70



